Bobcat 230



Quick **Specs**

Industrial **Applications**

Maintenance Repair Work trucks Farm/ranch Fabrication Structural steel work

Processes

Stick (SMAW) MIG (GMAW)* Flux-cored (FCAW)* Air plasma cutting and gouging with optional Spectrum® models

*With wire feeder.

Output Range

DC stick 20-230 A MIG/flux-cored 14-25 V

Auxiliary Power Output Rated at 104°F (40°C)

11,000 watts peak, 9,500 watts continuous

Reliable, simple engine-driven welders great for stick and flux-cored welding. Designed for maintenance/repair operations, construction, farm, ranch and auxiliary power use.

The most popular engine-driven welder in the industry, the Bobcat is:

- Simple to use
- · Small and light
- · Easy to maintain



Easy to use

Single knob adjustment for quick and precise setup.



Separate weld and auxiliary power

Full auxiliary power at any setting.





Exceptional arc performance Easy arc starts and less spatter.



Easier mobility and uses less truck space and payload Over 100 pounds lighter and 13 percent smaller than previous model.



Easy maintenance

With its intuitive design, the daily maintenance of our Bobcat engine-driven welder is fast and easy.



Engine-driven welder is warrantied for three years, parts and labor. Engine is warrantied separately by the engine manufacturer.



Miller Electric Mfg. LLC

An ITW Welding Company 1635 West Spencer Street P.O. Box 1079 Appleton, WI 54912-1079 USA

Equipment Sales US and Canada

Phone: 866-931-9730 FAX: 800-637-2315

International Phone: 920-735-4554 International FAX: 920-735-4125











The Bobcat[™] Advantage

Easy to use

The single-knob design makes it quick and simpler to precisely set and view amperage and voltage. Makes it easy to get accurate weld parameters.



Lighter and smaller

The Bobcat 230 weighs less than any other engine-driven welder in its class. It's over 100 pounds lighter and 13 percent smaller than previous models, so it's easier to move and takes up less space on trucks.



Smooth arcs

Get unparalleled welding performance with 7018 and 6010 stick electrodes. Arcs start easily and create less spatter, delivering more of the productivity you need.



No arc interference or power spikes

Get full auxiliary power, with no arc interference, for superior weld quality. Jobsite tools can run without interruption, helping you get more done.



Designed for reliability

From Appleton, Wisconsin USA, our engine-driven welders are the most rugged, durable and long-lasting in the industry. We manufacture them to exceed requirements for extreme working conditions and they are hard-working from the core with:

- Copper windings and robust internal components for a quality-built machine
- Lugged not soldered heavy internal leads for better field durability
- Superior cooling technology for maximum performance and engine life
- Protective doors to cover the weld studs and receptacles as required by OSHA and CSA for jobsite safety
- Lift hook integrated into the center frame, which bolts to the machine's base for greater durability

Long runtimes

Large 11-gallon fuel capacity means many hours of run time before refueling.




The Bobcat[™] Advantage

Easy maintenance

With its intuitive design, the daily maintenance of our Bobcat engine-driven welders is fast and easy. Front panel maintenance displays help you know when your equipment needs to be serviced. And servicing is simple because of:

- Oil checks that can be performed easily through the top of the machine by the access door
- Toolless panels that allow for quick access
- · Single-side fuel fill and oil drain/filter



Reversed air flow for optimized cooling

Exclusive engine and interior componentry design operates cooler and more efficiently. The engine is rotated towards the front to create more efficient airflow. More efficient airflow and exclusive engine location are significant contributors to reduced sound level and size reduction. Hot air recirculation is eliminated when machine is mounted in tight spots, and internal parts are kept cool for optimal performance.



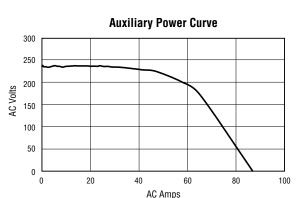
Accu-Rated[™]— not inflated auxiliary power

Our Accu-Rated 11.000 watts of *usable* peak power is delivered for a minimum of 30 seconds. Accu-Rated means peak power is usable for maximum auxiliary power loads such as plasma cutting, Millermatic® MIG welders and motor starting. Accu-Rated peak power beats the competition's very short-duration peak or surge power. Use your peak power, it's more than a number.



Revolutionary ten-degree skewed-rotor design optimizes auxiliary power performance for smoother power not spiked power found with other brands. Better power — better performance.

Smooth power — not spike power



Competitor

Bobcat

Waveform Comparison

Tools and motors are designed to operate within 10 percent of 120/240 V. The auxiliary power of the Bobcat provides strong power while keeping the voltage within 10 percent of 120/240 V. This increases tool/motor performance and life.

Typical equipment power usage

Bobcat engine-driven welders will easily start and run the following equipment:

Equipment	Starting Watts	Running Watts
Barn Cleaner (5 hp)	11,600	3,000
Silo Unloader (5 hp)	12,200	4,300
Portable Conveyor (1/2 hp)	3,400	1,000
Milker (5 hp)	10,500	2,800
Hand Drill (1/2 inch)	600	600
Circular Saw (8-1/4 inch)	1,400	1,400
Air Compressor (1-1/2 hp)	8,200	2,200
Flood Lights (Vapor)	1,250	1,000
Spectrum® 625 X-TREME™ (30 A, 230 V, 1/2-inch cut)	6,900	6,900

To size a unit that has enough power output in watts, add the watts for the items you want to simultaneously run. Tools with induction motors may require three to seven times the listed wattage when starting. All data listed is approximate — check your tool for specific wattage requirements.



Specifications (Subject to change without notice.)





Welding Mode	Process	Amp/Volt Ranges	Rated Weld Output at 104°F (40°C)*	Single-Phase Auxiliary Power	Sound Levels at Max. Load/150 A	Dimensions	Net Weight**
CC/DC	Stick	20-230 A	230 A at 29.2 V, 100% duty cycle	Peak: 11,000 watts Continuous: 9,500 watts 120/240 V. 88/44 A. 60 Hz	73.1 dB/72.5 dB	H: 26.5 in. (673 mm) H: 31.2 in. (792 mm) (to top of exhaust)	376 lb. (171 kg)
CV/DC	MIG/FCAW	14-25 V	230 A at 25.5 V, 100% duty cycle	120/240 V, 00/44 A, 00 HZ		W: 20.13 in. (511 mm) D: 37.06 in. (941 mm)	

^{*}Rated at sea level. **Net weight without fuel.



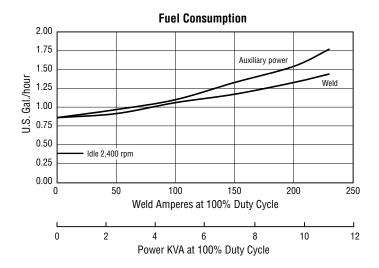
Certified by Canadian Standards Association to both the Canadian and U.S. Standards.

Engine Specifications (Engines warrantied separately by the engine manufacturer.)

Engine Brand and Warranty	Horsepower (HP)	Туре	Weld Speed	ldle Speed	Fuel Capacity	Oil Capacity	Standard Shutdowns
Kohler CH730, 3-year warranty	23.5 hp at 3,600 rpm	Twin-cylinder, four-cycle overhead valve, industrial air-cooled, gasoline*	3,600 rpm	2,300 rpm	11 gal. (41.6 L)	1.5 qt. (1.4 L)	Low oil pressure

^{*}Fuel stabilizer is recommended for gas engines that are used infrequently.

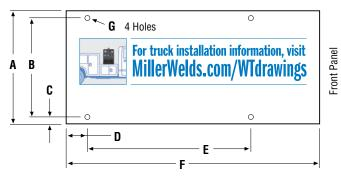
Performance Data



Fuel Consumption Data

- · 11-gallon fuel capacity
- On a typical job using 1/8-inch 7018 electrodes (125 A, 20% duty cycle) expect about 11.8 hours (gas) of operation
- Under a continuous load of 4,000 watts of auxiliary power, the Bobcat would run for about 8.3 hours (gas) of operation

Mounting Specifications



- A. 20 in. (508 mm)
- **B.** 16.5 in. (419 mm)
- **C.** 1.75 in. (44.5 mm)
- **D.** 3.18 in. (81 mm)
- E. 22.3 in. (566 mm)
- **F.** 37 in. (940 mm)
- G. .406 in. (10.3 mm) diameter

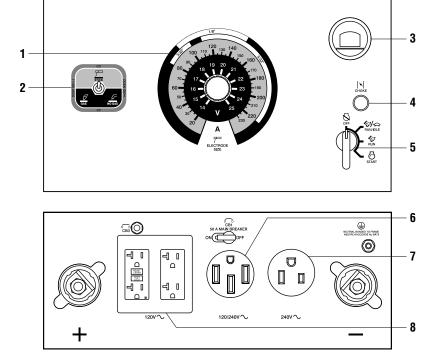


Choose the Right Bobcat™ Engine Drive

Fuel System	Bobcat 230 UPG	GRADE Bobcat 265
Fuel Type	Gasoline	Gasoline or LP
Delivery	Carburetor (manual choke)	Carburetor (eChoke™)
Weld		
Output	DC only, CC/CV	DC only, CC/CV
Processes	Stick / MIG / FCAW	Stick / TIG / MIG / FCAW / Gouge
Amperage Range	20-230 A	20-265 A
Voltage Range	14-25 V	14-28 V
Auxiliary Power		
Peak Watts	11,000 watts	11,000 watts
Continuous Watts	9,500 watts	9,500 watts
Sound Levels		
Maximum / At Idle	73.1 dB / 64 dB	73.1 dB / 64 dB
Dimensions		
Size (H x W x D)	26.5 x 20.13 x 37.06 in.	26.5 x 20.13 x 37.06 in.
Weight	376 lb.	376 lb.
Key Features		
Display	Knob	LCD
Maintenance	Fuel / hour / oil	Predictive maintenance
Auto-Set [™]		Yes
Battery Charge / Crank Assist	-	150 A charge / 300 A crank (option)
ArcReach®	-	Option
Spool Gun	-	Direct connect
Remote Start/Stop	-	Yes

Note: See MillerWelds.com or the Full-line Catalog to compare to Trailblazer models.

Function and Benefit Guide



- **1. Parameter adjust control** makes it quick and easy to precisely set amperage and voltage.
- **2. Weld process selector switch** makes choosing between stick and wire processes easy.
- **3. Maintenance display** provides fuel level, engine hours and oil change interval information.
- 4. Engine choke control provides easy engine starting.
- **5. Engine control switch** is used to start the engine and then select between auto idle and high speed lock positions.
- **6. 120/240 V receptacle with circuit breaker.** (For matching plug, order **119172**.)
- 7. 240 V receptacle with circuit breaker.
- 8. 120 V GFCI receptacles with circuit breaker.



Genuine Miller® Options *Available as factory option. See ordering information on back page.

Electric Fuel Pump* 300976 Field Recommended for gas engine operations at altitudes above 5,000 feet. Improves engine starting and high-output performance.

Spark Arrestor 300924 Field Mandatory when operating on California grasslands, brush or forest-covered land, and all national forests. For other areas, check your state and local laws.



Female Receptacle



Full KVA Adapter Cord 300517 Field NEMA 14-50P to NEMA 6-50R. Adapts engine drive 120/240 V plug to common Millermatic® and Spectrum® 240 V plug.



Full KVA Plug 119172 Field 120/240 V, 50 A plug (NEMA 14-50P) to fit full KVA receptacle.

Engine Tune-Up Kit 284083 Field For Kohler CH730. Includes air and fuel filters, and two spark plugs.

Genuine Miller® Accessories



Never Flat™ Tires Available on Bobcat and Trailblazer running gear.

- Reduce costly jobsite downtime
- Maintain constant tire pressure and will not develop flats
- Protect against punctures
- Preserve maneuverability, even when weighed down with heavy welding cable



Off-Road Running Gear with Never Flat Tires 301706 Includes four heavy-

duty 15-inch tires and a rugged handle to provide maximum maneuverability.



Off-Road Running Gear with Protective Cage and Never Flat Tires 301707 Running gear allows

easy movement around jobsite

and rugged cage with cable holders protects your investment.



Multi-Terrain Running Gear with Never Flat Tires 301708

Includes two heavy-duty 15-inch tires, two 8-inch

rubber swivel casters and a heavy-duty handle. Recommended for all surfaces and applications, and is easy to move around the jobsite.



Protective Cage with Cable Holders 301709

Rugged cage with cable holders protects your investment.

Can be used with running gear or trailer.



Protective Covers 301712

For use without protective cage or running gear (shown)

301713

For use with protective cage and/or running gear

Heavy-duty, water- and mildew-resistant covers protect and maintain the finish of the welder.



Genuine Miller® Accessories (Continued)

MIG/Flux-cored Welding



Millermatic® 141 907612 See literature DC/12.42 Millermatic® 211 907614 See literature DC/12.58

The Millermatic line of MIG welders are complete arc welding power source, wire feeder and gun packages designed for portability and ease of use. Note: The Millermatic machines can be operated utilizing auxiliary power.



ArcReach® SuitCase® 8
951726001 With Bernard® BTB Gun 300 A
951727 With Bernard® S-Gun™
951728 With Bernard® Dura-Flux™ gun
ArcReach® SuitCase® 12
951729001 With Bernard® BTB Gun 300 A
951730 With Bernard® S-Gun™
951731 With Bernard® Dura-Flux™ gun
Portable feeder designed to run off of arc voltage.
See literature M/6.55.

Stick (SMAW) Welding

Weld Leads

2/0 Stick Cable Set, 50 ft. (15 m) 173851Consists of 50-foot (15 m) 2/0 electrode cable with holder, and 50-foot (15 m) work cable with clamp. 350 A, 100% duty cycle.

2/0 Stick Cable Set, 100/50 ft. (30.5/15 m) 043952

Consists of 100-foot (30.5 m) 2/0 electrode cable with holder, and 50-foot (15 m) work cable with clamp. 300 A, 100% duty cycle.

TIG (GTAW) Welding



Dynasty® 210 SeriesFor portable AC/DC TIG.
See literature AD/4.81.

Multiprocess Welding



Multimatic® 200 907518

Portable, all-in-one multiprocess package weighs only 29 pounds (13.2 kg), and features excellent arc characteristics. Exclusive multi-voltage plug (MVP™) provides flexibility to plug into 120- or 240-volt power. Take it anywhere you need to MIG, TIG or stick weld. See literature DC/12.57.

Plasma Cutting



Spectrum 375 X-TREME and 625 X-TREME shown.

Spectrum® 375 X-TREME™ 907529 See literature PC/9.2.

Spectrum® 625 X-TREME™ 907579

See literature PC/9.6.

Spectrum® 875 907583

See literature PC/9.8.

The Spectrum 375 X-TREME and 625 X-TREME come complete with protective X-CASE™ (not shown).

Trailers and Hitches



HWY-Mid Frame Trailer 301438

1,424-pound (646 kg) capacity highway trailer with welded steel tubing frame, heavy-duty axle with roller bearing hubs and leaf-spring suspension. Includes jack stand, fenders, lights, and dual hitch with 2-inch (50 mm) ball hitch and 3-inch (76 mm) lunette eye.

Note: Trailer is shipped unassembled.



Cable Tree 043826Provides an area to conveniently wrap weld cables and extension cords.



2-In-1 Document/ Fire Extinguisher Holder 301236

Stores documents and holds a five-pound fire extinguisher.

Note: Holder shown mounted on trailer. Fire extinguisher not included.



Ordering Information

Equipment and Options	Stock No.	Description	Qty.	Price	
Bobcat™ 230	907824	Kohler engine with GFCI receptacles			
Field Options Options listed below can be added to the above packages. Installation is required.					
Electric Fuel Pump	300976	Recommended for gas engine operations at altitudes above 5,000 feet			
Spark Arrestor	300924				
Full KVA Adapter Cord	300517				
Full KVA Plug	119172				
Engine Tune-Up Kit	284083	For Kohler CH730. Includes air and fuel filters, and two spark plugs			
Accessories					
Off-Road Running Gear	301706	With Never Flat™ tires			
Off-Road Running Gear with Protective Cage	301707	With Never Flat™ tires			
Multi-Terrain Running Gear	301708	With Never Flat™ tires			
Protective Cage with Cable Holders	301709				
Protective Covers	301712	For use without protective cage or running gear			
	301713	For use with protective cage and/or running gear			
MIG/Flux-cored Welding					
Millermatic® Series MIG Welders		See page 7			
ArcReach® SuitCase® Wire Feeders		See page 7			
Stick Welding		See page 7			
TIG Welding		See page 7			
Multiprocess Welding		See page 7			
Plasma Cutting		See page 7			
Trailers and Hitches					
HWY-Mid Frame Trailer	301438	Trailer with lights, fenders and dual hitch. For highway use			
Cable Tree	043826	Trailer-mounted cable holder			
2-In-1 Document/Fire Extinguisher Holder	301236	Stores documents and holds a five-pound fire extinguisher			

Date: Total Quoted Price:

Distributed by:

