Dynasty 280 Series

Issued Dec. 2016 • Index No. AD/4.9

TIG/Stick Welding Power Source





Industrial Applications

Precision fabrication Heavy fabrication Pipe and tube fabrication Aerospace Aluminum ship repair Anodized aluminum fabrication Processes AC/DC TIG (GTAW) Pulsed TIG (GTAW-P) Stick (SMAW) Air carbon arc (CAC-A) Input Power 208–575 V, 1-phase or 3-phase power

Amperage Range 1–280 A (DC) 2–280 A (AC)

Rated Output 200 A at 28 V, 60% duty cycle Net Weight 52 lb. (23.6 kg)

Update and expand. Front panel memory card data port provides the ability to easily update software and expand product features.

Visit MillerWelds.com/TIGSoftware for the latest software updates and expansions.

Pro-Set[™] eliminates the guesswork when setting weld parameters. Use Pro-Set when you want the speed, convenience and confidence of preset controls. Simply select the feature and adjust until Pro-Set appears on the display.

Sleep timer conserves electricity. This programmable feature will power down the machine if it sits idle for a specific time.



Allows for any input voltage hookup (208–575 V) with no manual linking, providing convenience in any job setting. Ideal solution for dirty or unreliable power.

Cooler Power Supply (CPS) is an integrated 120-volt dedicated-use receptacle for the Coolmate[™] 1.3. Available on select models, see page 6.

Cooler-On-DemandTM feature operates the auxiliary cooling system only when needed, reducing noise, energy use, and airborne contaminants pulled through the cooler. *Note: Cooler-On-Demand is only available on CPS models.*

Blue Lightning[™] high-frequency (HF) arc starter for non-contact arc initiation. Provides more consistent arc starts and greater reliability compared to traditional HF arc starters.





Meter calibration allows digital meters to be calibrated for certification.

Wind Tunnel Technology[™] protects internal electrical components from airborne contaminates, extending the product life.

Fan-On-Demand[™] power source cooling system operates only when needed, reducing noise, energy use and the amount of contaminants pulled though the machine.

Insight Core[™] Internet-based solution that monitors and reports welding activity for basic productivity and quality measures. DX models only.

Insight Centerpoint.[™] Advanced solution that drives productivity and ensures weld quality by providing real-time weld operator feedback and machine control. DX models only.



Power source is warranted for three years, parts and labor.

Miller Electric Mfg. Co. An ITW Welding Company 1635 West Spencer Street P.O. Box 1079 Appleton, WI 54912-1079 USA Equipment Sales US and Canada

Phone: 866-931-9730 FAX: 800-637-2315 International Phone: 920-735-4554 International FAX: 920-735-4125

AC TIG Features

Balance control provides adjustable oxide removal which is essential for creating the highest quality aluminum welds. DX models provide extended ranges.

Frequency controls the width of the arc cone and can improve directional control of the arc.

AC Waveforms

- Advanced squarewave, fast freezing puddle, deep penetration and fast travel speeds.
- Soft squarewave for a soft buttery arc with maximum

puddle control and good wetting action. Sine wave for customers that

like a traditional arc. Quiet with good wetting.

Triangular wave reduces the heat input and is good on thin aluminum. Fast travel speeds.

DC TIG Features

Exceptionally smooth and precise arc for welding exotic materials.

AC/DC Stick Features

DIG control allows the arc characteristics to be changed for specific applications and electrodes. Lower the DIG setting for smooth running electrodes like E7018 and increase the DIG setting for stiffer, more penetrating electrodes like E6010.

Hot Start[™] adaptive control provides positive arc starts without sticking.

AC frequency control adds stability for smoother welds when AC Stick welding. Stick-Stuck detects if the electrode is

stuck to the part and turns the welding output off to safely and easily remove the electrode. Menu selectable.





Specifications (Subject to change without notice.)



Welding Mode	Input Power	Welding Amperage Range	Rated Output					Output, 575 V			Max. Open- Circuit Voltage	Dimensions	Net Weight
TIG (GTAW)	3-phase	2-280 A (AC) 1-280 A (DC)	235 A at 19.4 V, 60% duty cycle	19	17	10	9	7	7.0	6.7	60 VDC (11 VDC**)	H: 13.6 in. (346 mm) W: 8.6 in. (219 mm)	52 lb. (23.6 kg)
	1-phase	2-280 A (AC) 1-280 A (DC)	235 A at 19.4 V, 60% duty cycle	33	30	17	15	12	6.9	6.8		D: 22.5 in. (569 mm)	55 lb. (25 kg)
Stick (SMAW)	3-phase	5–280 A	200 A at 28 V, 60% duty cycle	22	20	11	10	8	8.2	7.9			with CPS
	1-phase	5-280 A	180 A at 27.2 V, 60% duty cycle*	34	31	17	15	12	7.1	7.0			

* Refer to owner's manual for 208 V output ratings and duty cycle. ** Low OCV sense voltage for stick and Lift-Arc™ TIG.

IP23 rating — This equipment is designed for outdoor use. It may be stored, but is not intended to be used outside during precipitation unless sheltered.

Operating temperature range is 14 to 104° F (-10 to 40° C). Storage temperature range is -22 to 149° F (-30 to 65° C). Portions of the preceding text are contained in EN 60974-1: "Welding power sources for arc welding equipment."

🚯 Certified by Canadian Standards Association to both the Canadian and U.S. Standards. 💽 All CE models conform to the applicable parts of the IEC 60974 series of standards.

Performance Data

Input Power	TIG (GTAW) Duty Cycle	Stick (SMAW) Duty Cycle	AC TIG Material Thickness Range	DC TIG Material Thickness Range	Stick Electrode Maximum Diameter	Carbon Arc Gouging (CAC-A) Maximum	Generator Requirement
3-phase	280 A, 25% 235 A, 60% 200 A, 100%	280 A, 15% 200 A, 60% 160 A, 100%	0.012-3/8 in. (0.3-9.5 mm)	0.004-3/8 in. (0.1-9.5 mm)	6010: 1/4 in. (6.4 mm) 7018: 7/32 in. (5.6 mm) 7024: 3/16 in. (4.8 mm)	3/16 in. (4.8 mm)	12.5 kW
1-phase*	280 A, 25% 235 A, 60% 200 A, 100%	280 A, 10% 180 A, 60% 160 A, 100%					

* Refer to owner's manual for 208 V output ratings and duty cycle.

Coolmate[™] 1.3 Cooler



- Dynasty[®] models with CPS turn Coolmate 1.3 on and off
- · Power indicator light
- Fluid level sight window
- Rustproof polyethylene-molded coolant tank and filler spout
- 1/4 hp motor is thermally protected to guard against overheating
- Efficient fin and tube heat exchanger
- Factory-set pressure relief valve (55 psi) maintains consistent pressure during operation
- Filter and coolant filling spout are conveniently located
- Brass-body, positive displacement rotary vane pump provides consistent coolant flow and pressure rating with long pump-life expectancy

Input Power	Maximum Current Draw	Maximum Cooling Capacity	Rated Cooling Capacity	Tank Capacity	Dimensions	Net Weight
115 V, 60 Hz	4.7 A (60 Hz)	3,400 W (11,600 Btu/hr.) 3.8 qt./min. (3.6 L/min.)	1,330 W (4,540 Btu/hr.) 1.1 qt./min. (1 L/min.)	1.3 gal. (4.9 L)	H: 11.25 in. (286 mm) W: 10.375 in. (264 mm) D: 24 in. (610 mm)	43 lb. (20 kg)



Weldcraft" W-280 (WP-280) TIG Torch



- Two-piece torch head and exclusive Super Cool[™] Technology provides additional surface area to increase cooling efficiency and capacity
- Torch body includes an anti-rotation feature and multi-position locking to prevent handle movement during welding and improve operator control
- Secure mechanical fittings and connections minimize leakage

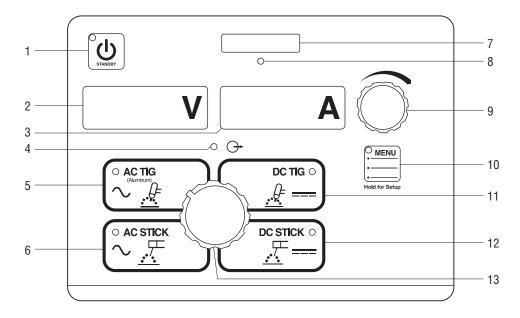
Cooling Method	AC Rating	DC Rating	Consumables	Electrode Range	Cable
Water-cooled	195 A, 100% duty cycle	280 A, 100% duty cycle	13N	.020–1/8 in. (0.5–3.2 mm)	Three-piece

TIG Upgrade Chart

Why Upgrade?	Syncrowave 250 UPGR	ADE Dynasty 280 UPG	RADE Dynasty 280 DX	Dynasty 280 Benefits
Thickness Capacity	.015–3/8 in. aluminum .012–3/8 in. steel	,	n. aluminum 8 in. steel	The Dynasty 280 has a lower bottom end, and can weld thinner metals.
Duty Cycle	200 A, 60%	➡ 235 A	ı, 60%	Weld longer at higher amperages. At 200 A the Dynasty 280 can weld continuously.
High Frequency Arc Starting	Continuous HF	Start o	only HF	HF on start only limits HF interference issues during the weld.
Precision Controls	Digital and dial %	All d	igital	Precise adjustments can be made with all-digital controls for greater quality control and repeatability.
Confusion on Where to Set the Controls?	Trial and error		the guesswork when parameters.	Select the feature and adjust until Pro-Set appears in display. Pro-Set is available for Balance, Frequency, Pulse and DIG parameters.
AC Frequency Control (Aluminum TIG)	Fixed at 60 Hz	➡ Variable 70–150 Hz 🗖	→ Variable 20–400 Hz	Higher frequencies provide better arc control and faster travel speeds.
AC Balance Control (Aluminum TIG)	45–68% electrode negative	60-80% electrode negative	50-99% electrode negative	Greater electrode negative helps to produce welds with less etching for more aesthetic looking welds.
AC Waveforms (Aluminum TIG)	Soft squarewave	Soft squarewave	Advanced squarewave Soft squarewave Sine wave Triangular wave	Advanced squarewave = Travel faster Soft squarewave = Maximum puddle control Sine wave = Traditional characteristics Triangular wave = Reduced heat input
Weld Aluminum with Pointed Tungsten (Aluminum TIG)	Ţ			Extended Frequency and Balance controls permit welding aluminum with pointed tungsten. The benefits are reduced heat input into your part, smaller weld beads, better starting, more control of the arc and faster travel speeds.
Portability	378 lb. (172 kg) crane or cart		23.6 kg) or cart	Easier to move because of size and weight. Don't have to wait for a crane operator.
Power Flexibility	Manual link, 208/230/460 V 1-phase only		208–575 V or 3-phase	Auto-Line allows the unit to operate on any voltage. 1-phase or 3-phase. Even generators!
Line Draw at 200 Amps	77 A, 230 V, 1-phase 🛛		V, 1-phase V, 3-phase	Line requirement to operate is much less. Smaller electrical service needed, smaller breaker/fuses and power cord.
Insight	N/A	N/A	Insight Core™ Insight Centerpoint™	Ensures weld quality, records and maintains weld data and tracks productivity.



Dynasty® 280 Control Panel



- 1. Standby Switch
- 2. Voltmeter Display
- 3. Ammeter Display
- 4. Output Contactor "On" Indicator
- 5. AC TIG Process Menu Parameters
- Amperage2-280 A**Balance*60-80%Frequency*70-150 HzPostflowAuto/Off-50 seconds
- 6. AC Stick Process Menu Parameters

Amperage 5–280 A DIG* 0ff–100%

User Menu (Hold Menu button three seconds.)

AC TIG

- 1. Start = HF/Lift Arc
- 2. Tungsten Size = .020 1/8 in. or .05 3.2 mm
- 3. Remote Trigger = STD/HOLD/OUTPUT ON

AC Stick

1. Hot Start = ON/OFF 2. Remote Trigger = OUTPUT ON/STD

DC TIG

- 1. Start = Lift Arc/HF
- 2. Tungsten Size = .020-1/8 in. or .05-3.2 mm 3. Remote Trigger = STD/HOLD/OUTPUT ON

DC Stick

- 1. Hot Start = ON/OFF
- 2. Remote Trigger = OUTPUT ON/STD

- 7. Memory Card Port
- 8. Activity Indicator
- 9. Encoder Control
- 10. Menu Ranges
- 11. DC TIG Process Menu Parameters
- Amperage1–280 A**Pulse*Off–250 PPSPostflowAuto/Off–50 seconds
- 12. DC Stick Process Menu Parameters Amperage 5–280 A DIG* 0ff–100%
- **13. Process Selector**

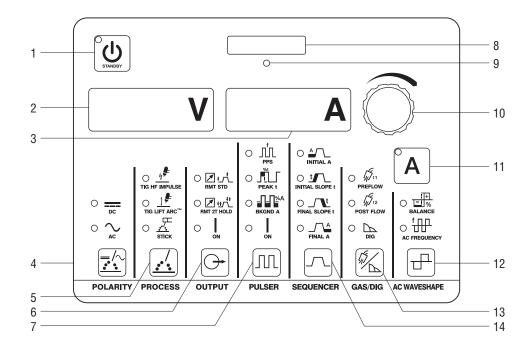
*Pro-Set parameter selectable. **Amperage range is tungsten size dependent.

Tech Menu (Hold Menu button five seconds.)

- 1. Arc Time 0.0–9,999 hours 0.0–59 minutes 0–999,999 cycles Resettable
- 2. Error Log = Error event recorder
- 3. Sleep Timer = 1/5/10/15/30/45MIN/1HR
- 4. Stick Stuc = OFF/ON
- 5. OCV = LOW/NORM
- 6. Cooler Power = AUTO/OFF (only on Dynasty models with CPS)
- 7. Machine Reset
- 8. Software Number
- 9. Serial Number



Dynasty® 280 DX Control Panel



1. Standby Switch

2. Voltmeter Display

3. Ammeter Display

4. Polarity

5. Process/ Arc Starting

6. Output Control

7. Pulser Control

Peak Time*

Pulses per Second* DC: 0.1-500 PPS

AC: 0.1-500 PPS 5-95%

AC/DC

TIG: HF impulse, Lift-Arc

Stick: Adaptive Hot Start

Standard remote, 2T trigger hold,

Output on

- Background Amps* 5–95%
- 8. Memory Card Port
- 9. Activity Indicator
- 10. Encoder Control

User Menu (Press Gas and Amperage buttons.)

- 1. Tungsten Size = .020-1/8 in./GEN or .05-3.2 mm
- 2. Remote Trigger = 3T/4T/4TL/4TLE
- 3. Wave Form = SOFT/ADVS/SINE/TRI
- 4. Stick Hot Start = ON/OFF

11. Amperage Button

The Amperage Batton	
12. AC Waveshape	
Balance*	50-99% EN
Frequency*	20-400 Hz
13. Gas/DIG	
Preflow	0.0-25.0 seconds
Postflow	Auto/Off-50 seconds
DIG*	Off-100%
14. Sequencer Contro	I
Initial Amps	AC: 2-280 A
	DC: 1-280 A
Initial Time	0.0–25.0 seconds
Initial Slope	0.0-50.0 seconds
Weld Time	0.0–999 seconds
Final Slope	0.0–50.0 seconds
Final Amps	AC: 2-280 A
	DC: 1-280 A
Final Time	0.0-25.0 seconds

*Pro-Set parameter selectable.

Tech Menu (Hold Gas and Amperage buttons five seconds.)

- 1. Arc Time 0.0–9,999 hours 0.0–59 minutes 0–999,999 cycles
 - Resettable
- 2. Error Log = Error event recorder
- 3. Sleep Timer = 1/5/10/15/30/45MIN/1HR
- 4. Stick Stuc = OFF/ON
- 5. OCV = LOW/NORM
- 6. Weld Timers = OFF/ON
- 7. Cooler Power = AUTO/ON/OFF (only on Dynasty models with CPS)
- 8. Locks = OFF/1-4
- 9. Meter Display
- 10. External Pulse Control = OFF/ON
- 11. Machine Reset
- 12. Software Number
- 13. Serial Number
- 14. Insight (DX with Insight model only)



Dynasty[®] 280 Models/Packages

Build an Air-Cooled Package

Select desired stock number for each step.





301311 kit shown.

Step #	1 • Select Dyna	sty	Step #2 •	Select Contractor Kit
Dynasty 280 Dynasty 280 (CPS) Dynasty 280 DX Dynasty 280 DX (CPS) Dynasty 280 DX w/Insight (CPS)	907550 907537 907551 907514 907514003	Note: For models without the Cooler Power Supply (CPS), the Coolmate 1.3 must be powered through an external 120-volt facility power.	Foot Control Contractor Kit Fingertip Control Contractor Kit	301309 301311
Dynasty comes with adjustable sho quick reference guide and two 50 n	1 /		See page 7 for kit contents.	



300990 kit shown.

Step #1 • Select Dynasty TIGRunner® ar	nd Coolant	Step #2 • Select Remote Control		Step #3 • Select Torch Kit	
Dynasty 280 (CPS) TIGRunner Dynasty 280 DX (CPS) TIGRunner Dynasty 280 DX w/Insight (CPS) TIGRunner && Low-Conductivity Coolant (Must be ordered in quantities of four.)	907537002 907514001 907514004 043810	Wireless Foot (recommended) RFCS-14 HD Foot RCC-14 E/W Fingertip RCCS-14 N/S Fingertip RMS-14 Pushbutton RMLS-14 Momentary/Maintained RHC-14 Hand Wireless Hand	300429 194744 151086 043688 187208 129337 242211020 300430	W-250 Kit W-280 Kit (recommended for 280 W-375 Kit	300185 300990 model) 301268
Dynasty TIGRunner comes with 8 ft. power cord (no plug), quick reference guide, Coolmate™ 1.3 and Small Runner™ cart.		See page 7 for remote descriptions.		See page 7 for kit contents.	

Water-Cooled **Packages**

Use a single stock number to order a complete preconfigured system.

951468 package shown.

Dynasty 280 (CPS) Complete with Foot Control 951466 Dynasty 280 DX (CPS) Complete with Foot Control 951468 Dynasty 280 DX (CPS) Complete with Wireless Foot Control 951469 Comes with: • 8 ft. power cord (no plug)

Select Water-Cooled Complete Package

- Quick reference guide
- Coolmate[™] 1.3 300972
- Coolant (4 one-gallon bottles of 043810)
- Small Runner[™] cart 301318
- Remote control 194744 (foot) **OR** remote control 300429 (wireless foot)
- W-280 torch kit 300990 (see page 7 for contents)



Genuine Miller® Accessories

Protective Cover 301382

Fits Dynasty 210/280 and Maxstar 280.



Small Runner[™] Cart 301318 Designed for Dynasty/Maxstar 210 and 280 with or without Coolmate 1.3 cooler. Cart features single-cylinder rack, foot pedal holder, two cable/torch holders, and two TIG filler rod holders.

Coolmate[™] 1.3 300972 120 V 1.3-gallon cooler designed to cool torches up to 280 amps.





263345 X-Small 263346 Small 263347 Medium

263348 Large 263349 X-Large Completely unlined, goat grain leather with triple-padded palm.

Memory Cards

Memory Card Expansion

301151 14-Pin Automation Expansion Provides the ability to access common automation functions through the 14-pin connection.

301152 14-Pin Modbus® Expansion Provides the ability to access basic and advanced functions through the 14-pin connection.

301235 Independent AC Expansion Allows EP and EN amperages and waveforms to be set independently to precisely control heat input to the work and electrode.

Memory Card (Blank) 301080

A blank, commercially available memory card used for transferring software updates and expandable features from your computer to the machine.

TIG Torches, Kits and Connectors

Contractor Kits

301309 150 A RFCS-14 HD Foot Pedal Kit 301311 150 A RCCS-14 Fingertip Kit All-in-one TIG/stick welding kit comes with either a RFCS-14 HD foot control **OR** RCCS-14 fingertip control, Weldcraft[™] A-150 TIG torch, 200-amp stick electrode holder and 300-amp work clamp with 15-foot (4.6 m) cables, flow gauge regulator with 12-foot (3.7 m) gas hose, gas hose coupler, AK2C torch accessory kit and TIG torch connector.

Tungsten

Weldcraft[™] A-200 (WP-26) **TIG Torch** WP-26-12-R (12 ft.) WP-26-25-R (25 ft.) 200-amp air-cooled torch. Torch body gas valve models also available.

Note: A-200 (WP-26) torches require 195379 connector.



Air-Cooled TIG Torch Connectors 195379 A-200 (WP-26) 195378* All others

50 mm Dinse-style for one-piece air-cooled torch. *A-80 (WP-24) torches require 24-5 connector.

Water-Cooled Torch Kits 300185 W-250 300990 W-280 (recommended)

301268 W-375 Kit comes with Weldcraft[™] 25-foot (7.6 m)

TIG torch with Dinse-style connector, torch cable cover, work clamp with 15-foot (4.6 m) cable, flowmeter regulator with gas hose and torch accessory kit (1/16-, 3/32- and 1/8-inch 2% ceriated tungsten, nozzles, collets and collet bodies).



Water-Cooled TIG Torch Connector 195377 50 mm Dinse-style with

water return line. For use with all Weldcraft[™] water-cooled torches.

Remote Controls and Switches



Wireless Remote Foot Control 300429 For remote current and contactor control. Receiver plugs directly into the 14-pin

receptacle of Miller machine, 90-foot (27.4 m) operating range.



Maximum flexibility is accomplished with a reconfigurable cord that can exit the front,

back or either side of the pedal. Foot pedal provides remote current and contactor control. Includes 20-foot (6 m) cord and 14-pin plug.



RCC-14 Remote Contactor and Current Control 151086

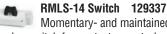
East/west rotary-motion fingertip control attaches to TIG torch using two hook-and-loop fasteners. Includes 26.5-foot (8 m) control cord and 14-pin plug.



North/south rotary-motion fingertip control attaches to TIG torch using two hook-and-loop fasteners. Includes 26.5-foot (8 m) cord and 14-pin plug.

RMS-14 On/Off Control 187208

Momentary-contact switch for contactor control. Rubber-covered pushbutton dome switch ideal for repetitive on-off applications. Includes 26.5-foot (8 m) cord and 14-pin plug.



Momentary- and maintainedcontact rocker switch for contactor control. Push forward for maintained contact and backward for momentary contact. Includes 26.5-foot (8 m) cord and 14-pin plug.

RHC-14 Hand Control 242211020

Miniature hand control for remote current and contactor control. Dimensions: 4 x 4 x

3.25 inches (102 x 102 x 83 mm). Includes 20-foot (6 m) cord and 14-pin plug.

Wireless Remote Hand Control 300430



For remote current and contactor control. Receiver plugs directly into the 14-pin receptacle of Miller machine. 300-foot (91.4 m) operating range.

Educational Materials

To order. please call Miller Literature at 866-931-9732 or visit MillerWelds.com/resources/tools.

Gas Tungsten Arc Welding (TIG) Publication 250833

Setup DVD 251116

Video topics include tungsten selection, setup menus, DC pulse, sequencer, balance and frequency settings.

2% Ceriated (AC/DC) 2% Lanthanated (AC/DC) Tungsten Amp Range 70-150 A 1/16 in. (1.6 mm) WC116X7 WL2116X7 3/32 in. (2.4 mm) 140-250 A WC332X7 WL2332X7 1/8 in. (3.2 mm) 225-400 A WC018X7 WL2018X7 5/32 in. (4.0 mm) 300-500 A WC532X7 WL2532X7



Ordering Information

Equipment and Options	Stock No.	Description	Qty.	Price
Dynasty® 280	907550	Auto-Line [™] 208-575 V, 50/60 Hz, CSA. 8 ft. power cord		
Dynasty® 280 (CPS)	907537	Auto-Line [™] 208–575 V, 50/60 Hz, CSA. 8 ft. power cord		
Dynasty® 280 DX	907551	Auto-Line [™] 208-575 V, 50/60 Hz, CSA. 8 ft. power cord		
Dynasty® 280 DX (CPS)	907514	Auto-Line [™] 208-575 V, 50/60 Hz, CSA. 8 ft. power cord		
Dynasty® 280 DX (CPS) International	907514002	Auto-Line [™] 208-575 V, 50/60 Hz, CE. 8 ft. power cord		
Dynasty® 280 DX with Insight (CPS)	907514003	Auto-Line [™] 208-575 V, 50/60 Hz, CSA. 8 ft. power cord		
Water-Cooled Packages				
Dynasty® 280 (CPS) TIGRunner®	907537002	Auto-Line [™] 208–575 V, 50/60 Hz, CSA . 8 ft. power cord (Torch kit, accessories and coolant sold separately)		
Dynasty® 280 DX (CPS) TIGRunner®	907514001	Auto-Line [™] 208–575 V, 50/60 Hz, CSA . 8 ft. power cord (Torch kit, accessories and coolant sold separately)		
Dynasty $^{\circ}$ 280 DX with Insight (CPS) TIGRunner $^{\circ}$	907514004	Auto-Line [™] 208–575 V, 50/60 Hz, CSA . 8 ft. power cord (Torch kit, accessories and coolant sold separately)		
Dynasty® 280 (CPS) Complete w/Foot Control	951466	Auto-Line [™] 208-575 V, 50/60 Hz, CSA. 8 ft. power cord		
Dynasty® 280 DX (CPS) Complete w/Foot Control	951468	Auto-Line [™] 208-575 V, 50/60 Hz, CSA. 8 ft. power cord		
Dynasty® 280 DX (CPS) Complete w/Wireless Foot Control	951469	Auto-Line [™] 208–575 V, 50/60 Hz, CSA. 8 ft. power cord		
Software				
Insight Centerpoint™	301314 301323 301315 301316 301256	Standard capability for Dynasty Advanced capability for Dynasty Standard and advanced capability for Dynasty Version 9.0 single license for Dynasty Version 9.0 site license		
nsight Reporter™	301317	Management reporting system client software for Dynasty		
nsight Reporter™ SQL Database	300710	Management reporting system database software (one required per server)		
Field Application Support	195480	Miller field support (contact distributor for details)		
Accessories				
Protective Cover	301382	For Dynasty 210/280 and Maxstar 280		
Small Runner™ Cart	301318	For Dynasty/Maxstar 210 and 280 with or without Coolmate 1.3		
Coolmate™ 1.3	300972	120 V, 60 Hz, CSA . Requires coolant		-
TIG Coolant (Must be ordered in quantities of four)	043810	1-gallon plastic bottle. Protects against freezing to -37° Fahrenheit (-38° C) or boiling to 227° Fahrenheit (108° C)		
FIG Gloves		See page 7		
Nemory Cards		See page 7		
FIG Torches, Kits and Connectors				
Air-Cooled Contractor Kits	301309 301311	Foot pedal Fingertip		
Weldcraft™ A-150 (WP-17) TIG Torch	WP-17-12-R WP-17-25-R	12 ft. (3.7 m) cable. Requires 195378 connector 25 ft. (7.6 m) cable. Requires 195378 connector		
Weldcraft™ A-200 (WP-26) TIG Torch	WP-26-12-R WP-26-25-R	12 ft. (3.7 m) cable. Requires 195379 connector 25 ft. (7.6 m) cable. Requires 195379 connector		
Air-Cooled TIG Torch Connectors	195379 195378	Connects Weldcraft [™] A-200 (WP-26) torch to Dinse-style connector Connects all air-cooled Weldcraft [™] torches (except A-200) to Dinse-style connector. A-80 (WP-24) torches require 24-5 connector		
Water-Cooled Torch Kits	300185 300990 301268	W-250 W-280 (recommended for Dynasty 280) W-375		
Nater-Cooled TIG Torch Connector	195377	Connects Weldcraft [™] water-cooled torches to Dinse-style connector		
Tungsten		See page 7		
Remote Controls		See page 7		
Educational Materials		See page 7		

Date:

Distributed by:

Miller

The Power of Blue®

Total Quoted Price:

© 2016 Miller Electric Mfg. Co.